Human FOLR1 Protein

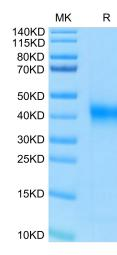
Cat. No. FOL-HM4R1

ϗͶͼͻ·Ͷϩ

Description	
Source	Recombinant Human FOLR1 Protein is expressed from HEK293 with His tag and Avi tag at the C-Terminus.
	It contains Arg25-Met233.
Accession	P15328
Molecular Weight	The protein has a predicted MW of 27.5 kDa. Due to glycosylation, the protein migrates to 38-45 kDa based on Tris-Bis PAGE result.
Endotoxin	Less than 1EU per μg by the LAL method.
Purity	> 95% as determined by Tris-Bis PAGE
	> 95% as determined by HPLC
Formulation and S	Storage
Formulation	Lyophilized from 0.22µm filtered solution in PBS (pH 7.4). Normally 8% trehalose is added as protectant before lyophilization.
Reconstitution	Centrifuge the tube before opening. Reconstituting to a concentration more than 100 μg/ml is recommended. Dissolve the lyophilized protein in distilled water.
Storage	-20 to -80°C for 12 months as supplied from date of receipt80°C for 3-6 months after reconstitution. 2-8°C for 2 7 days after reconstitution. Recommend to aliquot the protein into smaller quantities for optimal storage. Please minimize freeze-thaw cycles.
Background	
	Folate Receptor 1 (FOLR1), also known as Folate Receptor alpha and Folate Binding Protein (FBP), is a 37 - 42 kDa protein that mediates the cellular uptake of folic acid and reduced folates. Dietary folates are required for many key metabolic processes including nucleotide and methionine synthesis, the interconversion of glycine and serine, and histidine breakdown. FOLR1 binds to folate and reduced folic acid derivatives and mediates delivery of 5-methyltetrahydrofolate and folate analogs into the interior of cells. Has high affinity for folate and folic acid analogs at neutral pH.

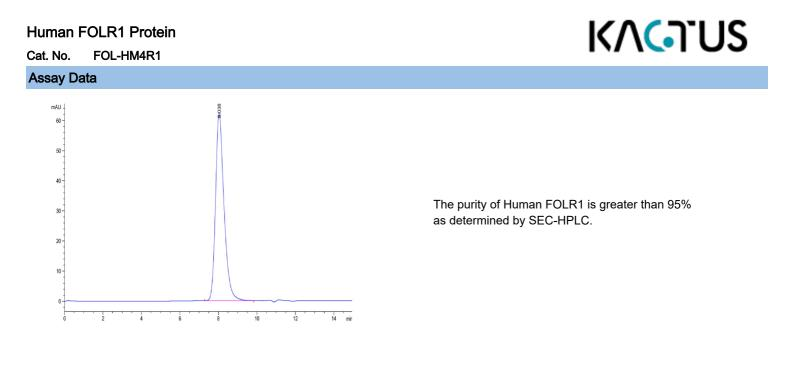
Assay Data





Human FOLR1 on Tris-Bis PAGE under reduced condition. The purity is greater than 95%.

SEC-HPLC



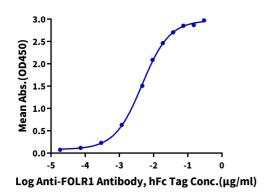
Human FOLR1 Protein

Cat. No. FOL-HM4R1

Assay Data

ELISA Data

Human FOLR1, His Tag ELISA 0.1µg Human FOLR1, His Tag Per Well



Immobilized Human FOLR1, His Tag at 1µg/ml (100µl/Well) on plate.Dose response curve for Anti-FOLR1 Antibody, hFc Tag with the EC50 of 4.6ng/ml determined by ELISA.

KNGTUS